

Control® 1 Pro

Two-Way Professional Compact Loudspeaker System

Professional Series

Key Features:

- ▶ 150 Watts Continuous Power Handling
- ▶ Professional Drivers and Crossover Network
- Included Mounting Bracket
- ► Transparent and Faithful Sonic Performance
- ► Magnetically Shielded Transducers
- ► SonicGuard[™] Overload Protection
- Available in Black or White **Finishes**

Applications:

Representing the next-generation in professional high-performance, compact loudspeaker systems, the Control® 1 Pro builds on its proud heritage while incorporating the latest innovations in JBL Professional loudspeaker systems design. Featuring proven JBL transducer technologies, the Control 1 Pro is perfect for a wide variety of critical near-field audio applications.

With independent, monitor-grade high and low frequency drivers, the Control 1 Pro's professional crossover network provides steep slopes for exceptional sonic performance and incorporates full-range SonicGuard™ overload protection into the design ensuring network and transducer protection from excessive power surges from the amplifier.

The Control 1 Pro's rugged and durable molded enclosure houses magnetically shielded transducers making it ideal for use with video and computer monitors or other magnetically sensitive equipment. Moreover, the Control 1 Pro's compact design makes it ideal for audio-visual applications, computer workstations, recording and broadcast studios, mobile audio-video control rooms and foreground and background music.

The Control 1 Pro can easily be mounted against a wall or other flat surface with the enclosed brackets or simply used as a bookshelf speaker.



Specifications:

_		_	_		
Sv	st	er	n		

Frequency Range (-10 dB): 80 Hz - 20 kHz

Frequency Response (+/- 3 dB): 100 Hz - 18 kHz

Power Capacity¹: 150 W

Sensitivity²: 87 dB SPL, 1 W 1 m (3.3 ft)

Maximum SPL3: 108 dB continuous, 114 dB peak

Directivity Factor (Q)2: 6.0 Directivity Index (DI): 7.8 dB

Nominal Impedance: 4 ohms

Crossover Frequency: 4.2 kHz

Overload Protection: Full-range SonicGuard™ power limiting to

protect network and transducers

Transducers:

LF Driver: 135 mm (5.25 in) low frequency loudspeaker HF Driver: 19 mm (.75 in) polycarbonate dome tweeter

Input Connectors: Spring-loaded terminals

Enclosure:

Enclosure Material: Polypropylene Structural Foam

Finish: Black (C1Pro) or White (C1Pro-WH)

Dimensions: 235 mm x 159 mm x 143 mm

(9.3 in x 6.3 in x 5.6 in)

Net Weight (each): 1.8 kg (4 lb)

Shipping Weight (pair): 4.6 kg (10 lb)

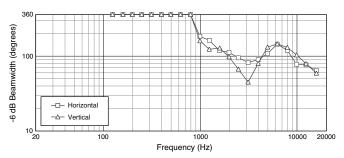
Included Accessories: Mounting Bracket Assembly

¹IEC Standard, full bandwidth pink noise with 6 dB crest factor; 2 hour duration. ²Average 1 kHz to 10 kHz ³Calculated based on power rating and sensitivity, exclusive of power compression.

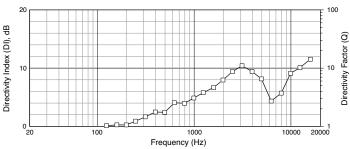
JBL continually engages in research related to product improvement. Some materials, production methods and design refinements are introduced into existing products without notice as a routine expression of that philosophy. For this reason, any current JBL product may differ in some respect from its published description, but will always equal or exceed the original design specifications unless otherwise stated.

► Control 1 Pro Two-Way Professional Compact Loudspeaker

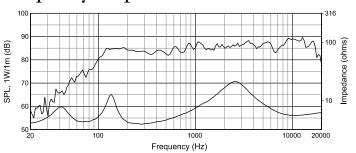
Beamwidth:



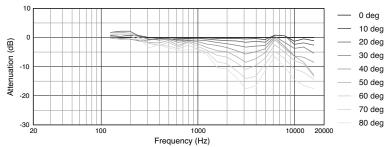
Directivity Index:



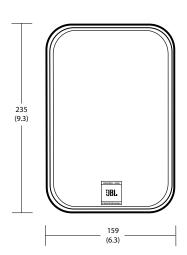
Frequency Response:

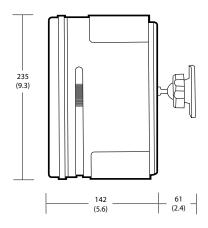


Horizontal Off-Axis Frequency Response:



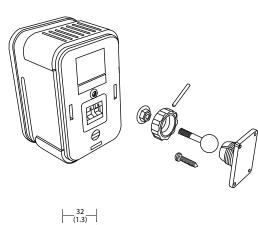
Dimensions:

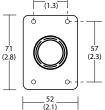




Dimensions in mm (in)

Mounting Bracket:







www.jblpro.com

JBL Professional 8500 Balboa Boulevard, P.O. Box 2200 Northridge, California 91329 U.S.A. © Copyright 2014 JBL Professional

CONTROL® 1 PRO





OVERVIEW

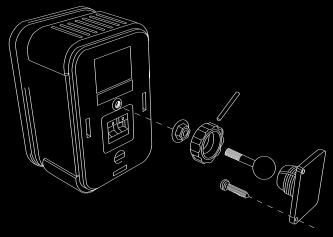
Representing the next-generation in professional high-performance, compact loudspeakers, the Control® 1 Pro builds on its proud heritage while incorporating the latest innovations in JBL Professional loudspeaker systems design. The new and improved Control 1 Pro now includes wall-mount brackets and has been re-engineered to offer a smoother frequency response and more even coverage - making it ideal for a variety of near-field applications.

APPLICATIONS

A powerful and highly-consistent performer, the Control 1 Pro is a cost-effective audio production tool that is at home in broadcast, professional and personal recording studios. Moreover, the Control 1 Pro's compact size is perfect for commercial audio settings providing top-quality sound while maintaining a discreet appearance.

MOUNTING

Mounting the Control 1 Pro has never been easier with the included Wall Mount Bracket. Install the Control 1 Pro against a wall or simply use it as a bookshelf speaker. After securing the bracket plate to a sturdy surface and the metal rod/ball assembly to the back of the Control 1 Pro cabinet, simply snap the ball into the plate's receiving cup and tighten, then close molded nut. It's that simple.



Mounting Bracket Included

DETAILS

Legendary JBL Professional performance housed in a compact form-factor; the Control 1 Pro features a professional crossover network coupled with professional drivers making it ideal for even the most demanding near-field audio applications. The Control 1 Pro's updated crossover network design provides steeper crossover slopes for exceptional sonic performance and improved consistency throughout the listening area. The included wall-mount bracket enables the unit to be secured against a wall or other flat surface. Moreover, the rugged molded enclosure houses magnetically shielded transducers, making the Control 1 Pro well-suited for use with video and computer monitors, or other magnetically sensitive equipment.

SPECIFICATIONS

SYSTEM

- Frequency Range (-10 dB): 80 Hz 20 kHz
- Frequency Response (+/- 3 dB): 100 Hz 18 kHz
- Power Capacity: 150 W
- Sensitivity: 87 dB SPL, 1 W 1 m (3.3 ft)
- Maximum SPL: 108 dB continuous, 114 dB peak
- Directivity Factor (Q): 6.0
- Directivity Index (DI): 7.8 dB
- Nominal Impedance: 4 ohms
- Crossover Frequency: 4.2 kHz
- Overload Protection: Full-range SonicGuard™ power limiting to protect network and transducers.

TRANSDUCERS

- LF Driver: 135 mm (5.25 in) low frequency loudspeaker
- HF Driver: 19 mm (.75 in) polycarbonate dome tweeter

ENCLOSURE

- Enclosure Material: Polypropylene Structural Foam
- Finish: Black (C1Pro) or White (C1Pro-WH)
- Input Connectors: Spring-loaded terminals
- Dimensions: 235 mm x 159 mm x 143 mm (9.3 in x 6.3 in x 5.6 in)
- Net Weight (each): 1.8 kg (4 lb)
- Shipping Weight (pair): 4.6 kg (10 lb)

ACCESSORIES

- Mounting Bracket Included
- MTC-1A ultra-duty mounting bracket (optional)
- MTC-8 heavy-duty mounting bracket (optional)

